GLOBAL REPORT

	No of participants	No of responded participants	Response percentage
Gram stain, colonies, April, 2-2018	45	45	100 %

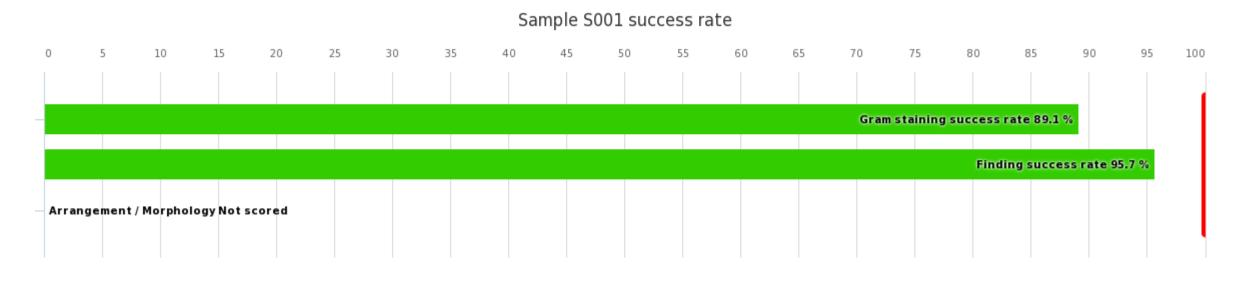
Summary



Summary	AVR success rate
Sample S001	92.4 %
Sample S002	100 %
Sample S003	94 %
Average:	95.5 %

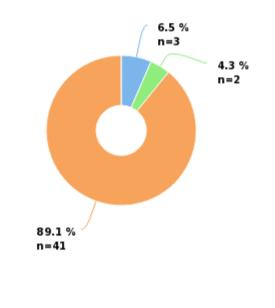
Copyright © Labquality Oy

Sample S001



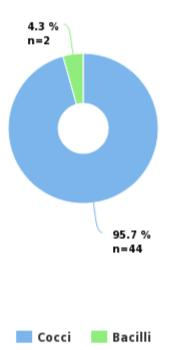
Sample S001 results	Responded	AVR success rate	Count
	Gram staining	89.1 %	46
	Finding	95.7 %	46
	Arrangement / Morphology	-	21
Total:		92.4 %	113

Sample S001 Gram staining



📕 Grampositive 🛛 🔜 Grampositive (weak) 🛛 📕 Gramnegative

Sample S001 Finding



GRAM STAINING

Result	Result count	AVR success rate	Result score
Grampositive	3	0 %	0
Grampositive (weak)	2	0 %	0
		100.0/	0

Gramnegative	41	100 %	2
Total:	46	89.1 %	

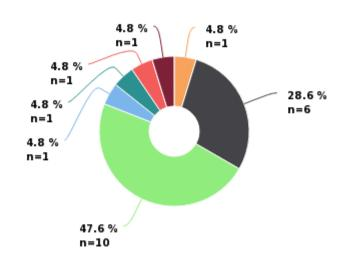
FINDING

Result	Result count	AVR success rate	Result score
Cocci	44	100 %	2
Bacilli	2	0 %	0
Total:	46	95.7 %	

Copyright © Labquality Oy



Sample S001 Arrangement / Morphology

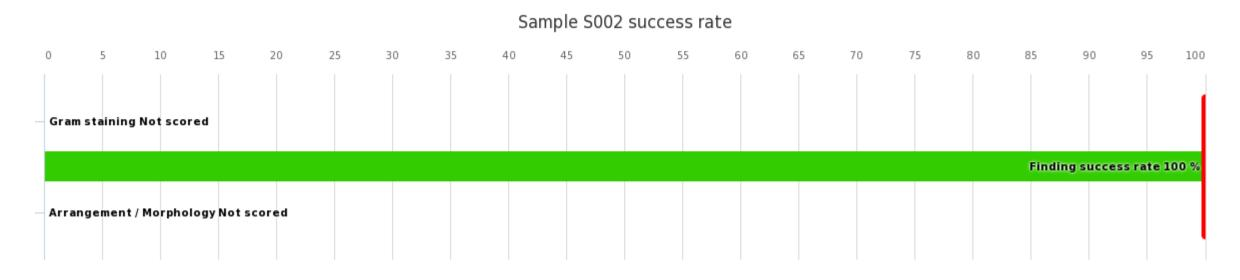




Arrangement / Morphology	Result	Result count
	Blunt rod	1
	Cocci by group	6
	Diplococcus	10
	Elongated coccus	1
	Large rod	1
	Short/coccoid rod	1
	Small coccus	1
	Total:	21

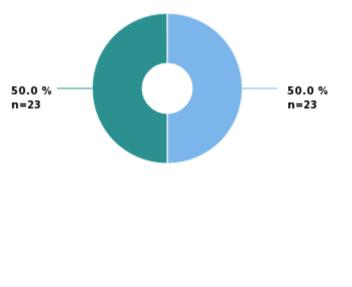
Copyright © Labquality Oy

Sample S002

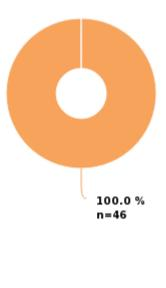


Sample S002 results	Responded	AVR success rate	Count
	Gram staining	_	46
	Finding	100 %	46
	Arrangement / Morphology	-	1
Total:		100 %	93

Sample S002 Gram staining



Sample S002 Finding



📕 Grampositive 🛛 📕 Yeast: no staining result

Yeast

GRAM STAINING

Result	Result count	AVR success rate	Result score
Grampositive	23	-	-
Yeast: no staining result	23	-	-

lotal:		
	46	

FINDING

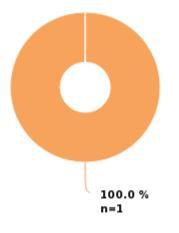
Result	Result count	AVR success rate	Result score
Yeast	46	100 %	2
Total:	46	100 %	

Copyright © Labquality Oy



Gram stain, colonies, April, 2-2018 (FI)

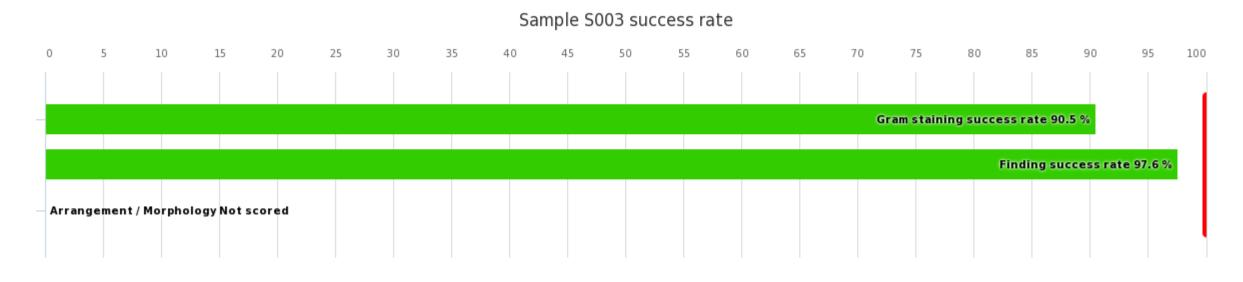
Sample S002 Arrangement / Morphology



Yeast; Budding

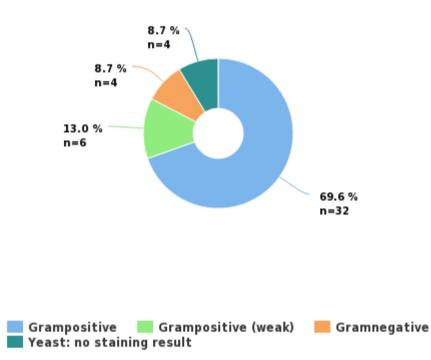
Arrangement / Morphology	Result	Result count
	Yeast; Budding	1
	Total:	1

Sample S003

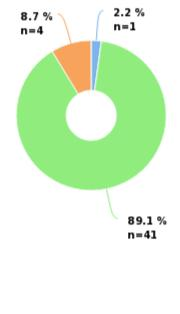


Sample S003 results	Responded	AVR success rate	Count
	Gram staining	90.5 %	46
	Finding	97.6 %	46
	Arrangement / Morphology	-	33
Total:		94 %	125

Sample S003 Gram staining



Sample S003 Finding





GRAM STAINING

Result	Result count	AVR success rate	Result score
Grampositive	32	100 %	2
Grampositive (weak)	6	100 %	2
Gramnegative	4	0 %	0
Yeast: no staining result	4	_	-
Total:	46	90.5 %	

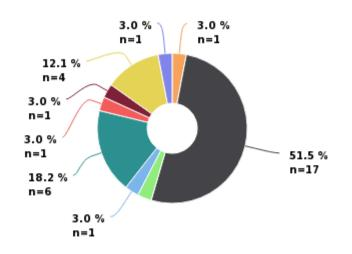
FINDING

Result	Result count	AVR success rate	Result score
Cocci	1	0 %	0
Bacilli	41	100 %	2
Yeast	4	_	-
Total:	46	97.6 %	

Copyright © Labquality Oy



Sample S003 Arrangement / Morphology





Arrangement / Morphology	Result	Result count
	Blunt rod	1
	Large rod	17
	Long rod	1
	Other interpretation	1
	Rod in chain	6
	Thin rod	1
	Varied rod	1
	With spores	4
	Yeast; Hyphal filaments	1
	Total:	33

Copyright © Labquality Oy